

MERSEYSIDE WASTE DISPOSAL AUTHORITY

MWDA PERFORMANCE REPORT

Quarter 1 2010-2011

Section 1 – Summary

Section 2 – Commentary

Section 3 – Detailed Analysis

Section 4 – Special Focus Report

APPENDIX 1
Section 1 - Summary

The following report presents the Authority's performance against its Corporate Plan. A full copy of the Corporate Plan is available at www.merseysidewda.gov.uk or upon request

Improvement Target Corporate Aim: Operations	Target 2010/11	Performance Update As at April 2010	Is the performance on target?
To recycle or compost municipal waste	33%	33.59%	
Further examples provided here			
Further examples provided here			
Improvement Target Corporate Aim: Resources	Target 2010/11	Performance Update	Is the performance on target?
To manage sickness absence to within the top quartile of local authorities by 2010.	Upper Quartile for the Public Sector is 7.1 days	2.66 days (exc. long term sick)	Name of the latest and the latest an
Further examples provided here.			
Further examples provided here			
Improvement Target Corporate Aim: Partnership	Target 2010/11	Performance Update	Is the performance on target?
To reduce residual waste across Merseyside to 744kg per household (NI 191) and 141kg at Household Waste Recycling Centres (HWRCs) by 2011.	NI191 HH 744kg NI191 HWRC's 141kg	740.26kg 135.19kg	

Section 2 - Commentary

1. Corporate Aim 1- Operations

To deliver value for money services and provide quality waste facilities which meet the current and future needs of the Merseyside and Halton Waste Partnership and deliver continuous improvement in performance.

"Here we would get a comment from a Manager to explain briefly what has happened and if the performance is on target/not on target. If the performance is not on target there will be further commentary explaining what will change to try and ensure future improvements."

2. Corporate Aim 2 - Resources

To manage the Authority in accordance with the principles of the Authority's Code of Corporate Governance.

"Here we would get a comment from a Manager to explain briefly what has happened and if the performance is on target/not on target. If the performance is not on target there will be further commentary explaining what will change to try and ensure future improvements."

3. Corporate Aim 3 Partnership

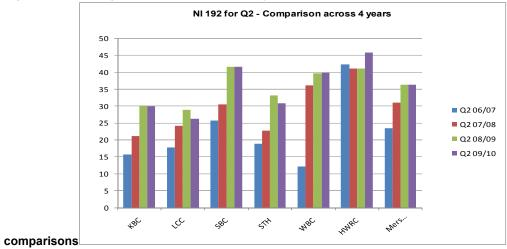
To lead the development and implementation of a Joint Municipal Waste Management Strategy for Merseyside.

"Here we would get a comment from a Manager to explain briefly what has happened and if the performance is on target/not on target. If the performance is not on target there will be further commentary explaining what will change to try and ensure future improvements."

Section 3 – Detailed Analysis

1. Corporate Aim 1- Operations

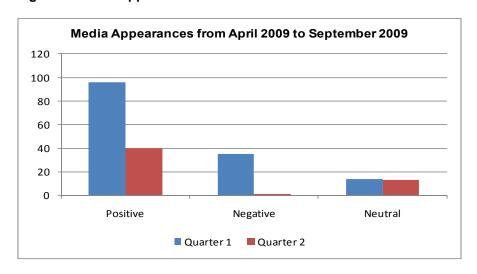
Figure 1: Percentage of Household Waste recycled – Quarter 2



Further graphs and commentary would be shown here that relate to Corporate Aim 1 - Operations

2. Corporate Aim 2 - Resources

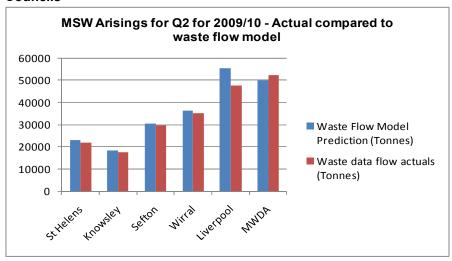
Figure 2: Media Appearances for Quarter 1 & Quarter 2 for 2009/10



Further graphs and commentary would be shown here that relate to Corporate Aim 2 – Resources

3. Corporate Aim 3 Partnership

Figure 3: Municipal Solid Waste (MSW) Arisings – Quarter 2 comparison across the District Councils



Further graphs and commentary would be shown here that relate to Corporate Aim 3 - Partnership

Conclusions

Here conclusions would be provided on the findings of the 3 corporate aims and a summary of the Quarter

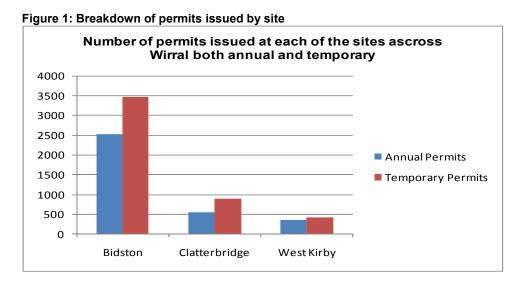
Section 4 - Special Focus Report

Special Focus Report - Permit Scheme

A brief description would be provided here to explain the reason for the Special Focus Report

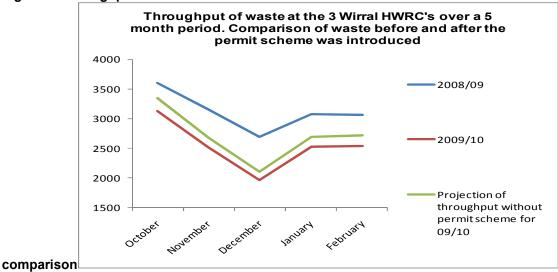
Table 1: Number of permit applications per month since pilot started

The state of the s			
Month	Number of permit applications		
September 2009	2318		
October 2009	1963		
November 2009	1484		
December 2009	694		
January 2010	1008		
February 2010	921		



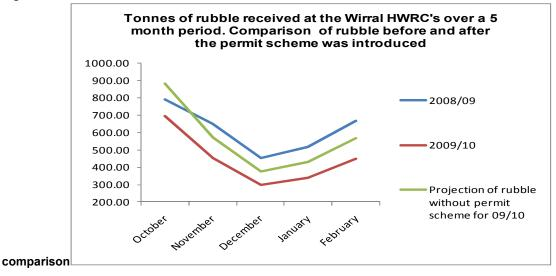
Commentary on the above graph would be provided here

Figure 2: Throughput of waste



Commentary on the above graph would be provided here

Figure 3: Tonnes of rubble



Commentary on the above graph would be provided here

Conclusions

A short paragraph would be provided to detail the findings of the report and provide any recommendations for future analysis/reports

For further information or to provide feedback please contact:

Jane Nolan on 0151 255 2537

or email jane.nolan@merseysidewda.gov.uk